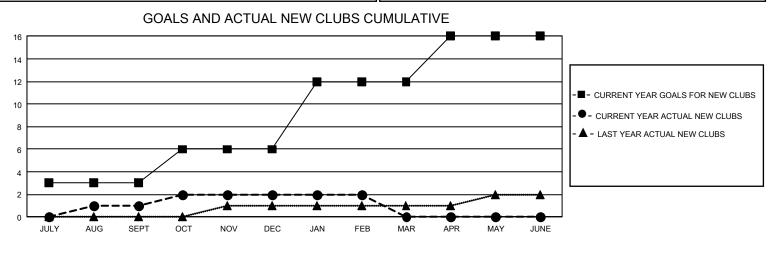


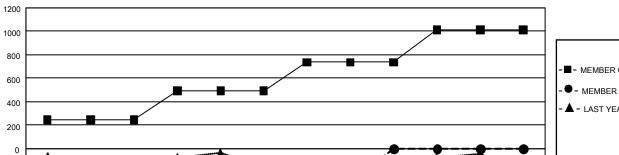
GAT MONTHLY MEMBERSHIP PROGRESS REPORT

GMT Constitutional Area 1, Group K

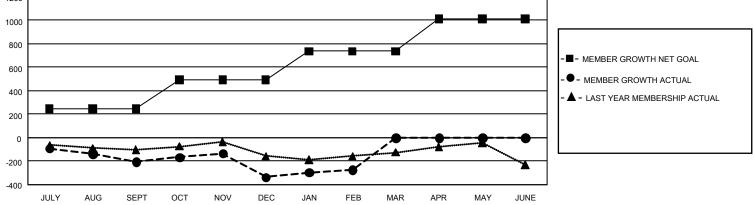
REPORT DOES NOT INCLUDE CLUBS IN UNDISTRICTED AREAS.

Clubs				Members			
RESULTS FOR 2022-2023				RESULTS FOR 2022-2023			
QUARTER	NEW CLUB GOAL	NEW CLUBS	DROPPED CLUBS		MBER GROWTH NET GOAL	MEMBER GROWTH ACTUAL	DROPPED MEMBERS ACTUAL (including transfers)
JULY/AUG/SEPT	9	1	0	JULY/AUG/SEPT	247	276	444
OCT/NOV/DEC	9	1	4	OCT/NOV/DEC	244	519	594
JAN/FEB/MAR	18	0	2	JAN/FEB/MAR	245	294	199
APR/MAY/JUNE	12	0	0	APR/MAY/JUNE	277	0	0





GOALS AND ACTUAL MEMBERS CUMULATIVE



		GENDER DISTRIBUTION		
			10,545 (61.71%)	
		FEMALE	6,539 (38.27%)	
		NON BINARY	0 (0.00%)	
174		PREFER NOT TO ANSWER	4 (0.02%)	
68		TOTAL FAMILY UNIT MEMBERS 3.5°		
995	<u>CLICK HERE FOR</u> <u>CUMULATIVE MEMBERSHIP</u> <u>DATA</u>		-,	
1,237		FAMILY MEMBERS PAYING HALF DUES 1,8		
	68 995	174 68 995 <u>CLICK HERE FOR</u> 1,237 <u>CUMULATIVE MEMBERSHIP</u>	OR MORE NEW MEMBERS MALE FEMALE NON BINARY PREFER NOT TO ANSWER 68 995 CLICK HERE FOR CUMULATIVE MEMBERSHIP 1,237 CUMULATIVE MEMBERSHIP FAMILY MEMBERS PAYING HAI	